# Primary lithium battery

## LS 14250W

3.6 V Primary lithium-thionyl chloride (Li-SOCl<sub>2</sub>) High energy density ½ AA-size bobbin cell For demanding environments up to +95°C

For applications requesting superior voltage response and operating life in  $\mathbf{W}$ idely fluctuating temperature environments up to  $+95^{\circ}$ C.



#### **Benefits**

- High voltage, stable during most of the application's lifetime
- Superior voltage readings after exposure at elevated temperature
- Voltage readings during pulsing moderately affected by T fluctuations
- Low self-discharge rate (less than 1 % per year of storage at +20°C)
- Easy integration into compact systems
- Superior resistance to atmospheric corrosion

### **Key features**

- Stainless steel container and end caps (low magnetic signature)
- Hermetic glass-to-metal sealing
- Non-flammable electrolyte
- Non-restricted for transport

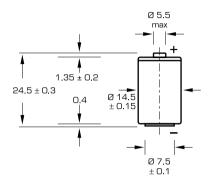
### Main applications

- Electronic toll collection
- Utility metering
- Automatic meter reading
- Alarms and security devices
- Tracking systems
- Automotive electronics
- Professional electronics

Cell size refere	nces		½ <b>R6</b> – ½ <b>AA</b>
Electrical characte	ristics		
(typical values relative	to cells stored for one year or le	ss at +30°C max.)	
Nominal capacity			1.20 Ah
(at 1 mA +20°C 2.0 V cut-off. The capacity restored by the cell varies according to current drain, temperature and cut-off)			
Open circuit voltage	(at +20°C)		3.67 V
Nominal voltage	(at 0.1 mA +20°C)		3.6 V
Pulse capability: Typically up to 100 mA (100 mA/0.1 second pulses, drained every 2 mn at $+20^{\circ}$ C from undischarged cells with 10 $\mu$ A base current, yield voltage readings above 3.0 V. The readings may vary according to the pulse characteristics, the temperature, and the cell's previous history. Fitting the cell with a capacitor may be recommended in severe conditions. Consult Saft)			
Maximum recommended continuous current (Higher currents are possible, consult Saft)			35 mA
Storage	(recommended) (for more severe conditions, co	nsult Saft)	+30°C (+86°F) max
Operating temperature range (Operation above ambient T may lead to reduced capacity and lower voltage readings at the beginning of pulses. Consult Saft)			-60°C/+95°C (-76°F/+203°F)
Physical characteri	istics		
Diameter (max)			14.65 mm (0.58 in)
Height (max)			24.8 mm (0.98 in)
Typical weight			8.9 g (0.3 oz)
Li metal content			approx. 0.3 g
Available termination s	uffix CN, CNR 2 PF, 3 PF, 3 PF RP, 4 PF CNA (AX) FL	radial tabs radial pins axial leads flying leadsetc.	



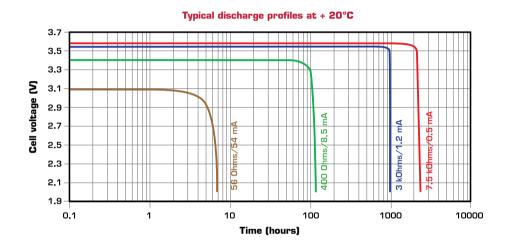
## LS 14250W



Dimensions in mm.

#### 3.6 3.5 3.4 3.3 20°C 3.2 3.1 3.0 20°0 2.9 2.8 2.7 40°C 2.6 2.5 0.01 0.1 10 100 Current (mA)

Voltage plateau versus Current and Temperature (at mid-discharge)



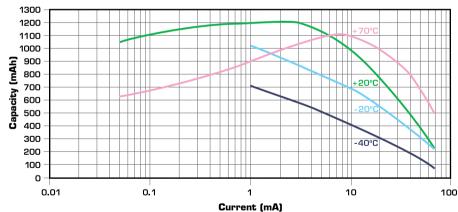
## **S**torage

• The storage area should be clean, cool (preferably not exceeding +30°C), dry and ventilated.

## **Warning**

- Fire, explosion and burn hazard.
- Do not recharge, short circuit, crush, disassemble, heat above 100°C (212°F), incinerate, or expose contents to water.
- Do not solder directly to the cell (use tabbed cell versions instead).

## Restored Capacity versus Current and Temperature (2.0 V cut-off)



## Saft **Specialty Battery Group**

12, rue Sadi Carnot 93170 Bagnolet - France Tel.: +33 (O)1 49 93 19 18

Fax: +33 (0)1 49 93 19 69

Doc. N° 31087-2-0608

Information in this document is subject to change without notice and becomes contractual only after written confirmation by Saft.

For more details on primary lithium technologies please refer to Primary Lithium Batteries Selector Guide Doc N° 31048-2.

Published by the Communications Department

Photo credit: Saft

Société anonyme au capital de 31 944 000 €

RCS Bobigny B 383 703 873

Produced by Arthur Associates Limited.

